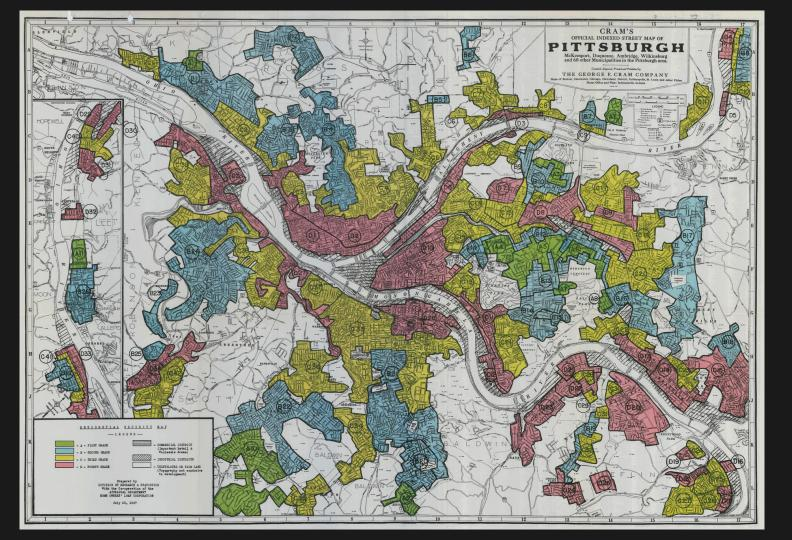


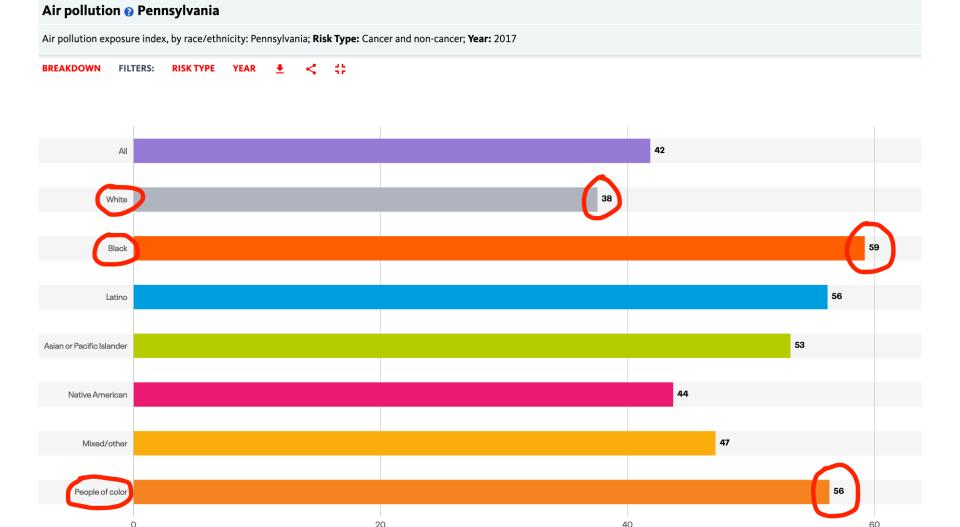
UNDERSTANDING THE PROBLEM




AREA DESCRIPTION

2-:	3-37 (For Instructions see Reverse Side)
1.	NAME OF CITY Philadelphia, Pa. SECURITY GRADE D AREA NO. 12
2.	DESCRIPTION OF TERRAIN. Level
3.	FAVORABLE INFLUENCES. Close to business - good transportation - subway, busses, trolley.
4.	Negro concentration - heavy absolescence. DETRIMENTAL INFLUENCES.
5.	INHABITANTS: a. Type Laborers - Mechanics. ; b. Estimated annual family income \$900 - 1,800
	c. Foreign-born nominal; %; d. Negro yes; 80 %
	e. Infiltration of negro; f. Relief families very heavy
٠	g. Population is increasing; decreasing; static.








FAMILY WEALTH BY RACE




EQUITY & JUSTICE IN CLEAN TRANSPORTATION










EQUITY IN CLEAN TRANSPORTATION

- Address past harm equity & justice, not equality
- Those closest to the pain, are closest to the solution effort must be community-driven and practice participatory governance
- Interconnected problems, interconnected solutions create multiple benefits
- Representative, equitable government
- Adapt, learn, iterate

AFFORDABLE HOUSING MOBILIY HUB



ELECTRIC RURAL RIDESHARE

Green Raiteros

